

## Laser – Circular Hand Saw PS-HKS 1600 - Laser

Art.-No.: 44.710.62

Bar-Code: 4006825510959

Sales Unit: 2 pcs

Handy and powerful **Laser**- circular saw just right for heavy duty. The PS-HKS 1600 Laser is the ideal power tool by laser beam for precise ripping- and cross-cuts of boards, wooden lumber, hardboard- and chipboards panels. The housing is made of impact resistant plastics. The saw blade – protection hood is made of aluminium. The circular hand saw is equipped with a soft start drive for soft start. With the additional spindle lock you can change the saw blade trouble-free. You need only an allen key

## Features:

- Laser module (1)
- Softstart
- Ergonomical handle (2)
- Tool-less cutting depth adjustment (3)
- Tool-less saw table adjustment (4)
- Carbide tipped saw blade (5)
- Saw blade protection housing made of aluminium (6)
- Spindle lock (7)
- Parallel stop (8)
- Soft-painted housing surface

## Technical data:

- Mains: 230 V  $\sim$  50 Hz - Power: 1600 watts - Idle speed: 4.500 min<sup>-1</sup> - Cutting depth at 90°: 66 mm - Cutting depth at 45°: 47 mm

- Saw blade: Ø 190 x Ø 20 x 2,5 mm, 24 teeth

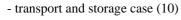
- Laser class: II
- Main cable length: 3 m
- Weight: 8.7 kg

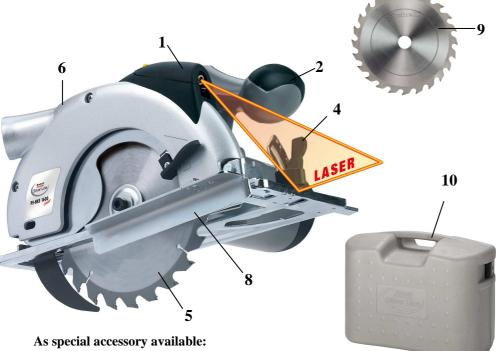
- Packing dimension: 520 x 300 x 385 mm

## Standard accessory:

- 2 batteries for laser module

- Additional carbide tipped saw blade, 24 teeth (9)






As special accessory available.

Carbide tipped saw blade Ø 190 x Ø 20 x 2,8mm; 24 teeth







Art.-No.: 45.020.86

Bar-Code: 4006825 506792