



BG-WW 636 Water works

Art.-No. 41.731.19


Water supplies from public water suppliers getting more and more expensive and scarce, so if one can draw upon his own water well, not only saves a lot in water expenses, but is also more independent of public supplies. The water works unit pumps water from wells and cisterns automatically with stable water pressure. Toilets, washing machines and garden watering are just a few of its numerous applications. The unit is powered by a sturdy asynchronous motor with thermal protection. The water works is supplied complete with pressure switch and pressure gauge.

Technical Data

RLIJF

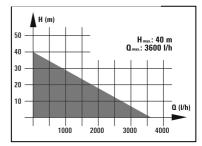
Features

- Pressure switch (1)
- Pressure gauge (2)
- Tank volume 20 ltr. (3)



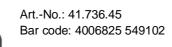
Mains:	230 V ~ 50 Hz
Power:	600 W
Delivery capacity max .:	3,600 l/h
Delivery height max .:	40 m
Delivery pressure max.:	4 bar
Activation pressure max.:	1.5 bar
Cut-off pressure max .:	3 bar
Tank volume:	20 litre
Suction and pressure connection:	R 1 (ca. 33.3 mm) female
	thread
Suction height max .:	8 m
Net weight:	14.8 kg
Gross weight:	16,9 kg
Packing dimensions:	500 x 300 x 530 mm
Bar code:	4006825 548181
Sales unit:	1 pc

Performance data:



As special accessory available:

Suction hose 7 m Einhell Grey



Pre-Filter VF 12 Art.-No. Einhell Grey Bar code

Art.-No.: 41.738.01 Bar code: 4006825 549188 Suction hose 4 m Einhell Grey

Pre-Filter VF 25

Art.-No.: 41.736.35 Bar code: 4006825 549058

Art.-No.: 41.738.51 Bar code: 4006825 549195

Abbildungen können nicht im Serien-Lieferumfang enthaltenes Zubehör darstellen / Illustrations can contain accessories, which are not included in standard extent of delivery. Abbildungen ähnlich, produktionsbedingte Abweichung vorbehalten / Illustration similar (in design), production-wise modifications reserved. File: S:\shared-pool\Product-Documentation\T-Produktbeschreibung\30_n0t\Originale_Englisch_PA04\4173119_01018.doc Erstelldatum/create date: 16.06.2008 09:55:00Aktualisier/up dated: 01.02.2011